

Coastal Valleys Emergency Medical Services (EMS) Agency Ambulance Patient Offload Time (APOT) Weekly Report Sunday, 2023-04-16 through Saturday, 2023-04-22

Lucinda Hammond, MSPH

Report generated 2023-04-26 14:49:28

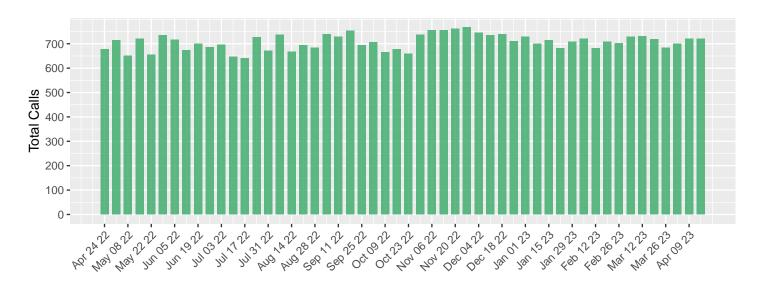
Data Metrics, Analyses, and Notes

- Total call volume was 721 calls.
- The overall 90th percentile APOT was **23** minutes, which is a(n) **2-minute increase** from the previous week. *filter(year(incident date) == 2023) %>%

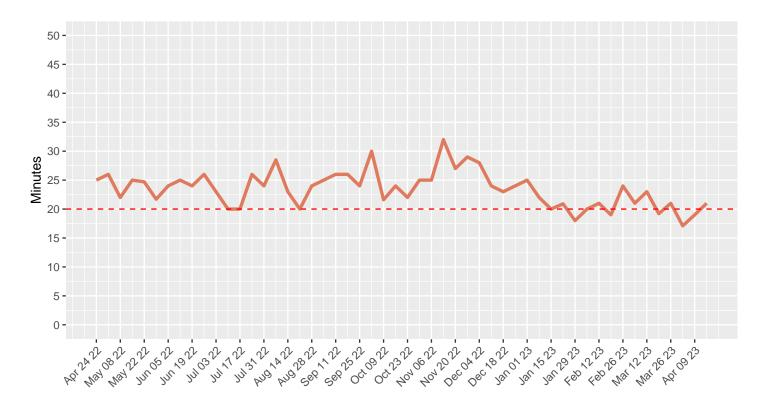
	824 824 824 824 824 824 824 824 829 829 829 829 829 829 829 829 829 829											
	MPi	Mai	Mai	Mar	Mai	Mai	Mai	Ego.	Eep	Feb	Eep	1811
Kaiser Permanente	21	13	14	16	15	16	16	17	14	15	19	18
Sutter Santa Rosa Regional Hospital	21	20	21	32	23	32	34	37	28	40	30	28
Santa Rosa Memorial Hospital	24	21	21	21	24	25	19	25	19	20	20	16
Healdsburg District Hospital	5	8	8	8	22	8	5	9	9	5	7	8
Petaluma Valley Hospital	18	10	10	13	14	22	16	11	9	10	12	15
Sonoma Valley Hospital	9	7	11	8	12	10	7	9	15	8	8	13

^{*}Note: 90th Pctl. APOT Times that are 20 minutes or higher appear bolded and in red.

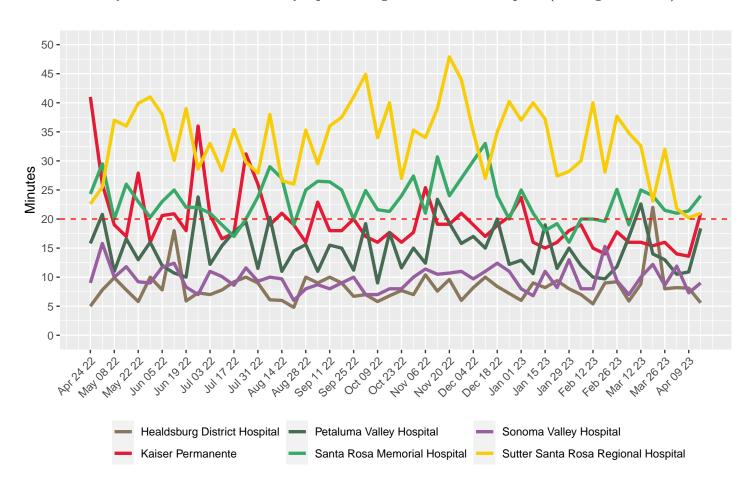
Sonoma County 911 Transport Volume by Epidemiological Week (Rolling 52-Weeks)



Sonoma County 90th Percentile APOT by Epidemiological Week (Rolling 52-Weeks)

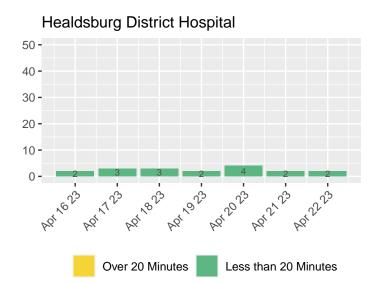


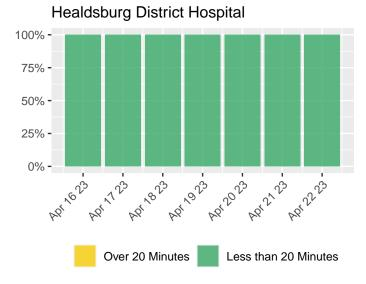
Sonoma County 90th Percentile APOT by Epidemiological Week and Hospital (Rolling 52-Weeks)

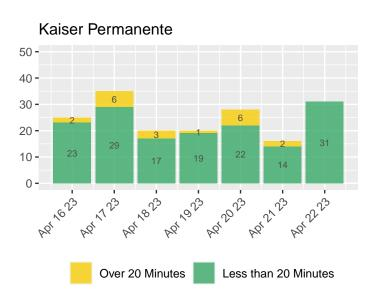


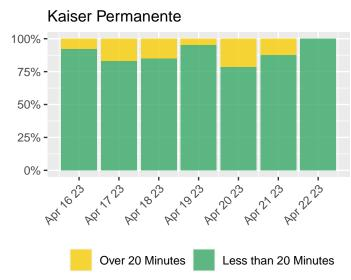
Counts - Reporting Week

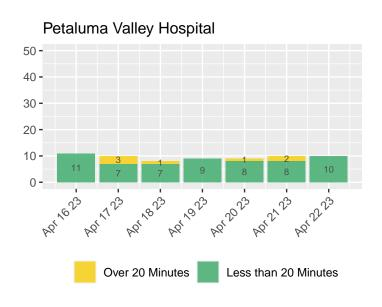
Percentages - Reporting Week

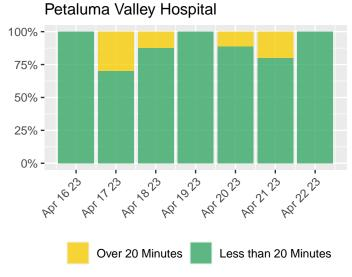








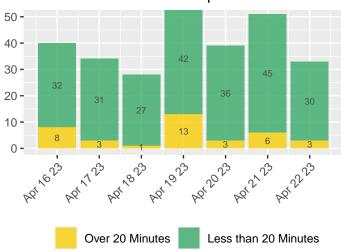




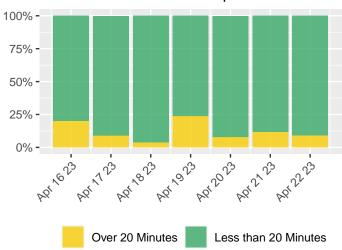
Counts - Reporting Week

Percentages - Reporting Week

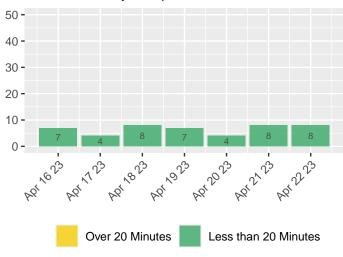




Santa Rosa Memorial Hospital



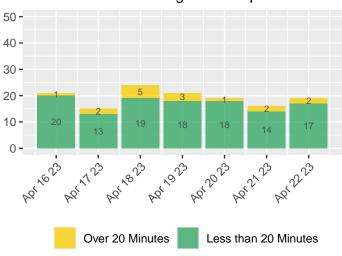
Sonoma Valley Hospital



Sonoma Valley Hospital



Sutter Santa Rosa Regional Hospital



Sutter Santa Rosa Regional Hospital

